

Curriculum on The Cadet Corps Uniform



"Look Sharp. Feel Sharp. Be Sharp!"

M2C: Class A Uniform



Class A Uniform Agenda

C1. Class A Uniform



CLASS A UNIFORM

C1. Wear the Class A Uniform to standard.



CLASS A UNIFORM

OBJECTIVES

DESIRED OUTCOME (Followership)

90% of Cadets will understand when the Class A Uniform is appropriate for wear, will be able to wear it properly, and describe the standards for each of the parts of the uniform.

Plan of Action:

1. Wear the Class A Uniform to standard.

<u>Essential Question</u>: What are the standards for wearing the Class A Uniform properly? What are all the parts to it?



Class A Uniform

- Known as Black Service Uniform or Class A
- Worn mainly by Cadet officers & color guard members
 - Authorized for all Cadets if funding available
- CR 1-8, Chapter 3
- Unisex, with alternatives for females
- Crease on pants below pockets
- Full color CACC Patch on left sleeve, ½ inch below the shoulder seam
- Brigade or unit patch may be worn on right sleeve, ½ inch below the shoulder seam
- No crease on coat sleeves





Female Alternatives

Females may elect to wear


- The issued trousers, or purchased female slacks or skirt (of the same material as unisex trousers)
- A female (Army style) blouse: tuck-in or overblouse
- Female neck tab
- Pumps with ½"-3" heels








Headgear







May wear garrison cap, red or black beret (when authorized)

If no other cap is available, wear the CACC baseball-style cap

Cadet Field Grade Officers
(C/MAJ thru C/COL) may wear service cap



Rank Insignia



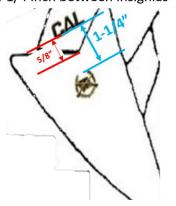
- Shoulder marks worn on epaulets
- Metal insignia (rank & DUI) may be worn on epaulets in lieu of shoulder marks
- CR 1-8, Chapter 9



Collar & Lapel Insignia

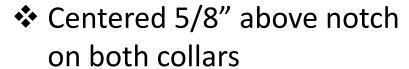


5/8 inch up from notch 1-1/4 inch between insignias



CAL insignia







- Highly shined
- On lapels, 1-1/4" below CAL insignia







Nameplate & Ribbons

Unit awards

- Above right pocket flap
- Centered

Black nameplate

- Last name
- On right pocket flap just below seam
- Centered

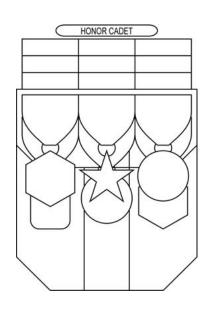


Ribbons

- Worn in correct order
- Darker color to wearer's right
- Rows 3- or 4-ribbons wide (all the same) w/fewer on top row
- No space between rows



Honor Bars, Medals & Qualification Badges



- Honor Bars $\rightarrow 1/8"$ above ribbons
 - In order of precedence (Ref: CR 1-1)
- Medals → upper left pocket flap
 - In order of precedence (Ref: CR 1-1)
- Max → 8 medals or qualification badges
- Don't wear ribbon/medal for same award
 → One or the other
- Qualification badges → lower precedence than medals
- See CR 1-8, Ch 10



Badges

- Skill Badges
 - Left pocket
 - Above ribbons & honor bars
 - In order of precedence:
 - Medic
 - Mountaineering
 - Cyber
 - Law Enforcement
 - Field Skills¹
 - Drill & Ceremonies²
 - Public Safety³











- Drill Instructor Badge
 - Right pocket
 - If BrigadeAffiliation Badge
 - Both centered on pocket
 - ½" between



- 1. Field Skills Badge may not be worn if wearing Red Beret or Mountaineering Badge
- 2. D&C Badge may not be worn if wearing Drill Instructor Badge
- 3. Public Safety Badge may not be worn if wearing Medic or Law Enforcement Badge



Necktie



- Standard military pattern
- Black polyester
- Unisex
- Windsor, half-Windsor, or four-in-hand knot
- No shorter than 2" above top of belt buckle
- Does not extend past bottom of the belt buckle



Neck Tab



- Female Cadets only
- Black
- In lieu of necktie



Bow Tie



- Unisex
- Black
- In lieu of necktie



Check on Learning

- 1. T/F: Female Cadets may wear the neck tie, bow tie, or neck tab with the Class A uniform.
- 2. Where should there be creases on the Black Service uniform?
- 3. Describe how Unit awards are worn.
- 4. Describe how medals are worn.